

Sunland Group

272 HEDGES AVENUE

SKY VILLA

BURLEIGH – COOLANGATTA VIEWS

SKY VILLA

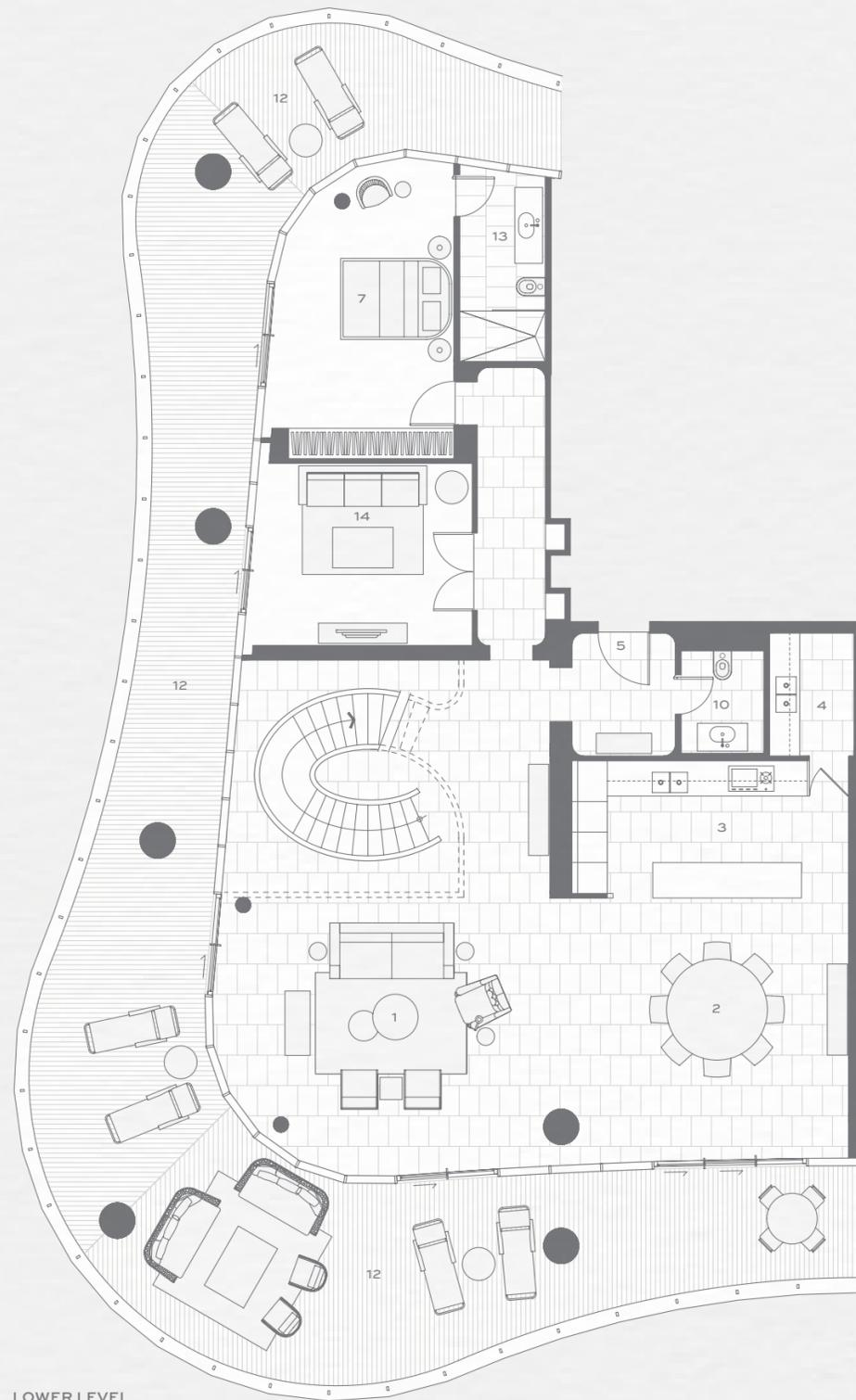
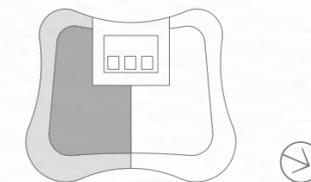
Four Bedroom &
Multi-Purpose Room

LEVELS 27 & 28

LOT
2702

INTERNAL AREA 381m²
BALCONY AREA 132m²
TOTAL AREA 513m²

- 01 LIVING 02 DINING 03 KITCHEN
- 04 BUTLER'S PANTRY 05 ENTRY
- 06 STORAGE 07 BEDROOM 08 LAUNDRY
- 09 LINEN 10 POWDER ROOM
- 11 WALK IN ROBE 12 BALCONY 13 ENSUITE
- 14 MULTI-PURPOSE ROOM 15 VOID



LOWER LEVEL



UPPER LEVEL

0m 5m

External Finishes

BALCONY – DECKING BOARDS | ALUMINIUM FRAMED AND GLAZED BALUSTRADE | **WINDOWS** – HIGH PERFORMANCE GLASS, POWDER COATED ALUMINIUM FRAMES

Internal Finishes

WALLS – PLASTERBOARD SHEETED WITH FLAT PAINT FINISH | CEILINGS – PLASTERBOARD SHEETED WITH FLAT PAINT FINISH | SQUARE SET CORNICES | **FRONT ENTRY DOOR** – SOLID CORE | **INTERNAL DOORS** – SEMI SOLID DOORS WITH SATIN PAINT FINISH | **FLOORS** – TRAVERTINE TILES [Refer to floor plans for extent] | CARPET [Refer to floor plans for extent] | **GENERAL** – FULLY DUCTED SPLIT SYSTEM AIR-CONDITIONING THROUGHOUT | COLOUR VIDEO INTERCOM | TELEVISION POINTS IN ALL BEDROOMS AND LIVING SPACES | TELEPHONE AND DATA POINTS IN BEDROOMS, STUDY, KITCHEN AND LIVING SPACES | LED DOWN LIGHTS THROUGHOUT THE APARTMENT | DUCTED MECHANICAL VENTILATION TO ALL BATHROOMS, LAUNDRY AND KITCHEN RANGEHOOD | **KITCHEN** – HIGH QUALITY 2 PACK CABINETRY | NATURAL MARBLE STONE BENCH TOPS | SMEG APPLIANCES TO INCLUDE TWO INTEGRATED SIDE BY SIDE FRIDGES, INTEGRATED DISHWASHER, OVEN, SPEED OVEN, CHOICE OF GAS/INDUCTION COOKTOP AND RANGE HOOD | MIRROR SPLASHBACK | KITCHEN MIXER | STAINLESS STEEL KITCHEN SINK | **POWDER ROOM** – TRAVERTINE FLOOR TILES | CUSTOM DESIGNED TRAVERTINE VANITY | VANITY BASIN AND MIXER | TOILET SUITE | HAND TOWEL RAIL | **BATHROOM** – TRAVERTINE FLOOR TILES | TRAVERTINE WALL TILES | CUSTOM DESIGNED TRAVERTINE VANITY | FRAMELESS GLASS SHOWER SCREEN | SHOWER HEAD | HANDHELD SHOWER | IN-WALL SHOWER MIXER | VANITY BASIN AND MIXER | TOILET SUITE | BATHROOM ACCESSORIES [Towel rails, toilet roll holder and soap dish] | **ENSUITE** – TRAVERTINE FLOOR TILES | TRAVERTINE WALL TILES | CUSTOM DESIGNED TRAVERTINE VANITY | GLASS ENCLOSED WALL STORAGE CABINET | FRAMELESS GLASS SHOWER SCREEN | SHOWER HEAD | HANDHELD SHOWER | IN-WALL SHOWER MIXER | BATH, MIXER AND SPOUT | VANITY BASINS AND MIXERS | TOILET SUITE | BIDET [Sky Villa, Sub Penthouse, Penthouse and Skyhome only] | BATHROOM ACCESSORIES TOWEL RAILS, TOILET ROLL HOLDER AND SOAP DISH | **WALK IN ROBES** [MASTER BEDROOM] – CUSTOM LAMINATE JOINERY | **WARDROBES** [BEDROOMS] – PAINTED JOINERY DOORS WITH LAMINATE JOINERY SHELF AND HANGING RAILS | **LAUNDRY** – HIGH QUALITY 2 PACK CABINETRY | RECONSTITUTED STONE BENCHTOP WITH LAUNDRY TUB | OVERHEAD CUPBOARDS | LAUNDRY MIXER | CLOTHES DRYER | TRAVERTINE FLOOR TILES

Please note: fittings may change during construction. Sunland Group reserves the right to change fittings with equivalent products if the product becomes unavailable.

Sunland Group

1300 421 421 | sunlandgroup.com.au

272 HEDGES AVENUE, MERMAID BEACH, QUEENSLAND, 4218

INDICATIVE FLOOR PLAN ONLY. REFER TO THE FLOOR PLANS CONTAINED IN THE CONTRACT OF SALE FOR THE ACTUAL FLOOR PLAN AS VARIATIONS MAY APPLY. ALL FLOOR AREAS MEASURED TO THE CENTRE OF EXTERNAL WALLS AND CENTRE LINE OF PARTY WALLS. ALL EXTERNAL AREAS (PATIO AND BALCONIES) ARE INCLUDED IN THE AREA CALCULATION. EXTERNAL ARCHITECTURAL FEATURES SHOWN INDICATIVE ONLY. ALL REASONABLE CARE HAS BEEN TAKEN IN THE PREPARATION OF THESE FLOOR PLANS. TO THE BEST OF OUR KNOWLEDGE, NO RELEVANT INFORMATION HAS BEEN OMITTED. HOWEVER SUNLAND GROUP LIMITED AND ITS APPOINTED AGENTS DISCLAIM ALL LIABILITY SHOULD ANY INFORMATION OR MATTER CONTAINED HEREIN DIFFER FROM THE CONTRACT OF SALE OR THE ACTUAL CONSTRUCTED DEVELOPMENT. IMAGES ARE ILLUSTRATIVE ONLY AND ALL INFORMATION IS CORRECT AT THE TIME OF PRINTING. © SUNLAND GROUP LIMITED. ALL RIGHTS RESERVED.

Sunland Group

272 HEDGES AVENUE

SKY VILLA

BROADBEACH – SURFERS PARADISE VIEWS

SKY VILLA

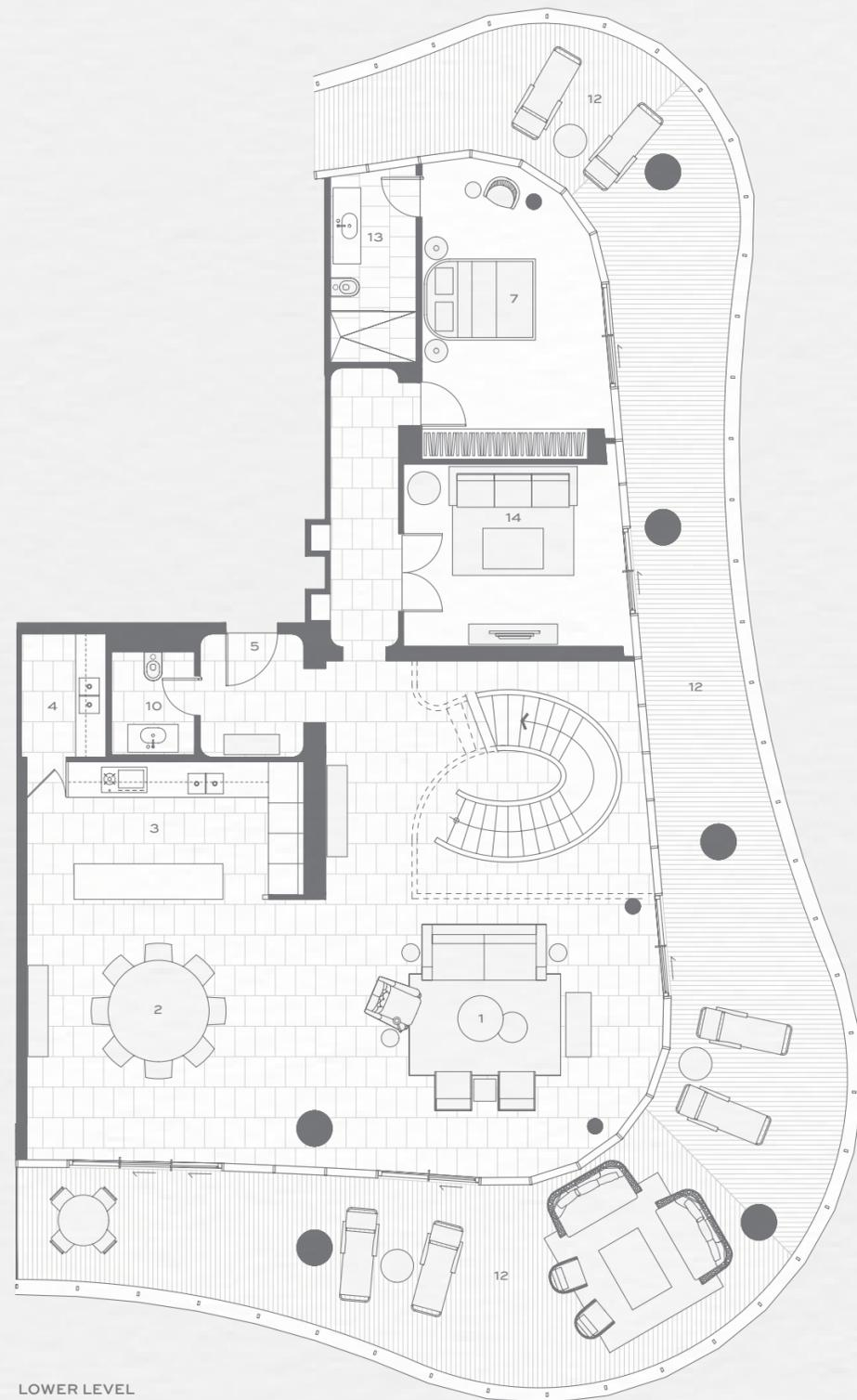
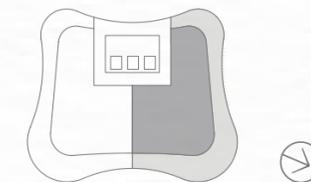
Four Bedroom &
Multi-Purpose Room

LEVELS 27 & 28

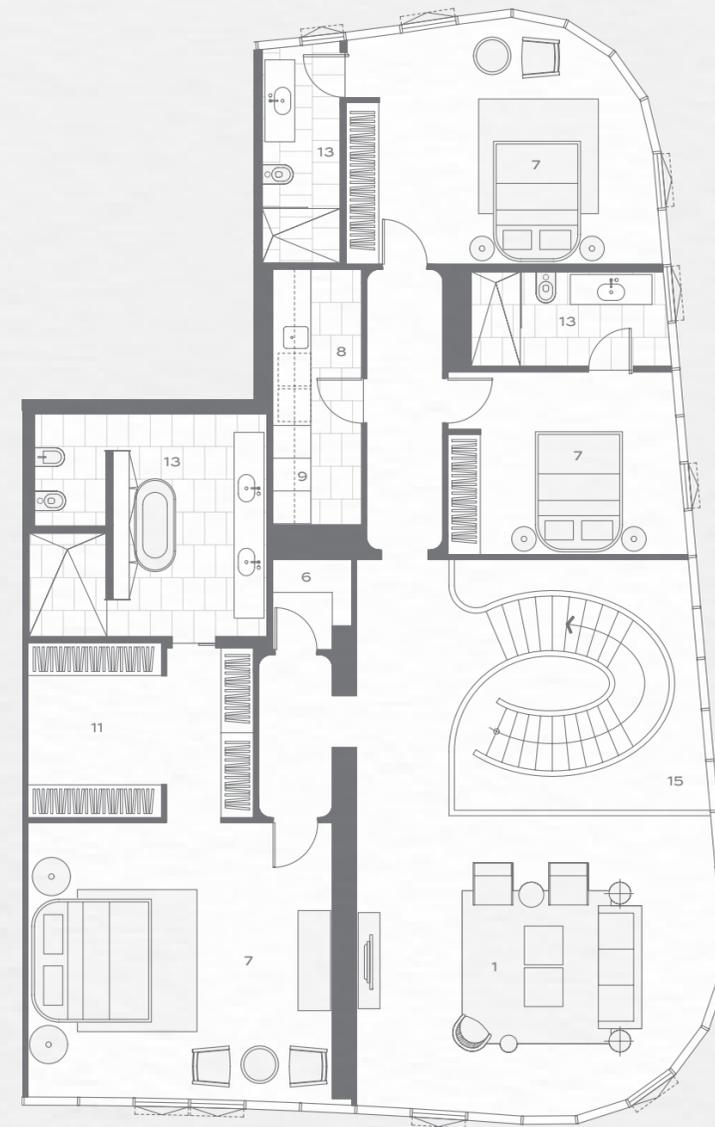
LOT
2701

INTERNAL AREA 381m²
BALCONY AREA 132m²
TOTAL AREA 513m²

- 01 LIVING 02 DINING 03 KITCHEN
- 04 BUTLER'S PANTRY 05 ENTRY
- 06 STORAGE 07 BEDROOM 08 LAUNDRY
- 09 LINEN 10 POWDER ROOM
- 11 WALK IN ROBE 12 BALCONY 13 ENSUITE
- 14 MULTI-PURPOSE ROOM 15 VOID



LOWER LEVEL



UPPER LEVEL

0m 5m

External Finishes

BALCONY – DECKING BOARDS | ALUMINIUM FRAMED AND GLAZED BALUSTRADE | **WINDOWS** – HIGH PERFORMANCE GLASS, POWDER COATED ALUMINIUM FRAMES

Internal Finishes

WALLS – PLASTERBOARD SHEETED WITH FLAT PAINT FINISH | CEILINGS – PLASTERBOARD SHEETED WITH FLAT PAINT FINISH | SQUARE SET CORNICES | **FRONT ENTRY DOOR** – SOLID CORE | **INTERNAL DOORS** – SEMI SOLID DOORS WITH SATIN PAINT FINISH | **FLOORS** – TRAVERTINE TILES [Refer to floor plans for extent] | CARPET [Refer to floor plans for extent] | **GENERAL** – FULLY DUCTED SPLIT SYSTEM AIR-CONDITIONING THROUGHOUT | COLOUR VIDEO INTERCOM | TELEVISION POINTS IN ALL BEDROOMS AND LIVING SPACES | TELEPHONE AND DATA POINTS IN BEDROOMS, STUDY, KITCHEN AND LIVING SPACES | LED DOWN LIGHTS THROUGHOUT THE APARTMENT | DUCTED MECHANICAL VENTILATION TO ALL BATHROOMS, LAUNDRY AND KITCHEN RANGEHOOD | **KITCHEN** – HIGH QUALITY 2 PACK CABINETRY | NATURAL MARBLE STONE BENCH TOPS | SMEG APPLIANCES TO INCLUDE TWO INTEGRATED SIDE BY SIDE FRIDGES, INTEGRATED DISHWASHER, OVEN, SPEED OVEN, CHOICE OF GAS/INDUCTION COOKTOP AND RANGE HOOD | MIRROR SPLASHBACK | KITCHEN MIXER | STAINLESS STEEL KITCHEN SINK | **POWDER ROOM** – TRAVERTINE FLOOR TILES | CUSTOM DESIGNED TRAVERTINE VANITY | VANITY BASIN AND MIXER | TOILET SUITE | HAND TOWEL RAIL | **BATHROOM** – TRAVERTINE FLOOR TILES | TRAVERTINE WALL TILES | CUSTOM DESIGNED TRAVERTINE VANITY | FRAMELESS GLASS SHOWER SCREEN | SHOWER HEAD | HANDHELD SHOWER | IN-WALL SHOWER MIXER | VANITY BASIN AND MIXER | TOILET SUITE | BATHROOM ACCESSORIES [Towel rails, toilet roll holder and soap dish] | **ENSUITE** – TRAVERTINE FLOOR TILES | TRAVERTINE WALL TILES | CUSTOM DESIGNED TRAVERTINE VANITY | GLASS ENCLOSED WALL STORAGE CABINET | FRAMELESS GLASS SHOWER SCREEN | SHOWER HEAD | HANDHELD SHOWER | IN-WALL SHOWER MIXER | BATH, MIXER AND SPOUT | VANITY BASINS AND MIXERS | TOILET SUITE | BIDET [Sky Villa, Sub Penthouse, Penthouse and Skyhome only] | BATHROOM ACCESSORIES TOWEL RAILS, TOILET ROLL HOLDER AND SOAP DISH | **WALK IN ROBES** [MASTER BEDROOM] – CUSTOM LAMINATE JOINERY | **WARDROBES** [BEDROOMS] – PAINTED JOINERY DOORS WITH LAMINATE JOINERY SHELF AND HANGING RAILS | **LAUNDRY** – HIGH QUALITY 2 PACK CABINETRY | RECONSTITUTED STONE BENCHTOP WITH LAUNDRY TUB | OVERHEAD CUPBOARDS | LAUNDRY MIXER | CLOTHES DRYER | TRAVERTINE FLOOR TILES

Please note: fittings may change during construction. Sunland Group reserves the right to change fittings with equivalent products if the product becomes unavailable.

Sunland Group

1300 421 421 | sunlandgroup.com.au

272 HEDGES AVENUE, MERMAID BEACH, QUEENSLAND, 4218

INDICATIVE FLOOR PLAN ONLY. REFER TO THE FLOOR PLANS CONTAINED IN THE CONTRACT OF SALE FOR THE ACTUAL FLOOR PLAN AS VARIATIONS MAY APPLY. ALL FLOOR AREAS MEASURED TO THE CENTRE OF EXTERNAL WALLS AND CENTRE LINE OF PARTY WALLS. ALL EXTERNAL AREAS (PATIO AND BALCONIES) ARE INCLUDED IN THE AREA CALCULATION. EXTERNAL ARCHITECTURAL FEATURES SHOWN INDICATIVE ONLY. ALL REASONABLE CARE HAS BEEN TAKEN IN THE PREPARATION OF THESE FLOOR PLANS. TO THE BEST OF OUR KNOWLEDGE, NO RELEVANT INFORMATION HAS BEEN OMITTED. HOWEVER SUNLAND GROUP LIMITED AND ITS APPOINTED AGENTS DISCLAIM ALL LIABILITY SHOULD ANY INFORMATION OR MATTER CONTAINED HEREIN DIFFER FROM THE CONTRACT OF SALE OR THE ACTUAL CONSTRUCTED DEVELOPMENT. IMAGES ARE ILLUSTRATIVE ONLY AND ALL INFORMATION IS CORRECT AT THE TIME OF PRINTING. © SUNLAND GROUP LIMITED. ALL RIGHTS RESERVED.